4. BASICS

Printable Worksheet 4 - Basics

Welcome to the GodSend App worksheet on 'Basics'. You will need to be on the screen shown on the right - if you're not sure how to get there please refer to the 'how to use' document.

Move through the menu by clicking on the numbered circles or clicking **NEXT** in the bottom right hand corner of the screen.

Click through the numbers as shown below:

- About read through.
- starter Watch the video.
- **Guide -** Read through the intro.

Read the **item 1. A compass** info on the App.

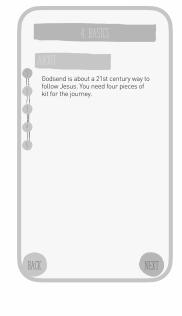
Maybe your group has just started, maybe you haven't started yet.

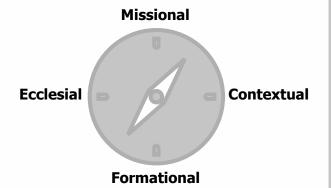
If your group has already started where do you think the group are you on the compass? Indicate with a cross.


Whether you've started a group or not, circle the things you feel comfortable about, put a square around those you're not so sure about - it doesn't matter if you put a square around them all!

Do some research or ask someone about those things you are not sure about.

Read the **item 2. A map** info on the App.









Item 3. Food - read through

Item 4. The address of your destination - read through

Anyone can do this! - read through

Once called, here's your kit for the journey - read through



Watch Katharine's video - what are your reflections on what she has to say?

Watch Rachel's video - what would be your top 3 take aways from what Rachel has to say?

1.

2.

3.

Action Complete the activities as written, there is blank space here to write notes.